

Journal of Statistical Software

MMMMMM YYYY, Volume VV, Issue II.

http://www.jstatsoft.org/

gramEvol: Grammatical Evolution in R

Farzad Noorian, Anthony M. de Silva, Philip H.W. Leong The University of Sydney

Abstract

We describe an R package which implements grammatical evolution (GE) for automatic program generation. By performing an unconstrained optimisation over a population of R expressions generated via a user-defined grammar, programs which achieve a desired goal can be discovered. The package facilitates the coding and execution of GE programs, and supports parallel execution. In addition, three applications of GE in statistics and machine learning, including hyper-parameter optimisation, classification and feature generation are studied.

Keywords: evolutionary algorithms, optimization, grammatical evolution, R.

1. Introduction

Grammatical evolution (GE) (O'Neill and Ryan 2001) generates complete programs, optimised towards performing a certain task by combining context-free grammars (CFG) (Knuth 1964) and genetic algorithms (GA) (Holland 1992). Specifically, syntactically correct programs are generated from a user-defined grammar, using a binary string to choose grammatical production rules. Through a formulation involving a user-defined cost function, the fitness score of programs for solving a problem can be evaluated, and an optimisation process is used to search through a subspace for the best program. This optimisation's objective function, i.e., mapping a binary string to a program and subsequently to a numeric score, is often non-smooth and non-convex, precluding gradient-based optimisation algorithms and favouring evolutionary optimisation techniques such as GA.

GE is an alternative to genetic programming (GP) (Koza 1992) for generating programs via evolution. While GP directly operates on the actual program's tree structure, GE applies evolutionary operators on binary strings which are subsequently converted to the final program. GP normally requires a custom search strategy to generate correct programs, whereas GE can utilise an unconstrained evolutionary search, relying on the mapping to generate correct programs.

GE allows quick and easy integration of domain specific knowledge into the optimisation problem through a customisable grammar. It has been successfully applied to many research areas in science and engineering, including computational finance, smart grid forecasting, music, and robotic control. A survey by McKay, Hoai, Whigham, Shan, and O'Neill (2010) discusses the range of GE research and applications.

In this paper, we present the R package gramEvol, which facilitates the construction and execution of programs in R (R Core Team 2014) using GE. The rest of the paper is structured as follows. In Section 2, evolutionary algorithms with emphasis on GE are briefly studied. Section 3 introduces the package and describes its functions. Finally in Section 4, three example problems are analysed and solved using GE. It is shown how a grammar can simplify model selection, hyper-parameter optimisation, classification, and feature generation.

2. Background

2.1. Canonical genetic algorithms

Canonical GA (Holland 1992) is an optimisation algorithm which operates on a *population* of *chromosomes*s, performing evolutionary operations including selection, crossover, and mutation as illustrated in Figure 1. Inspired by biological evolution, GA has been successfully used in applications with complex fitness landscapes and multiple local optimas (Mitchell 1996).

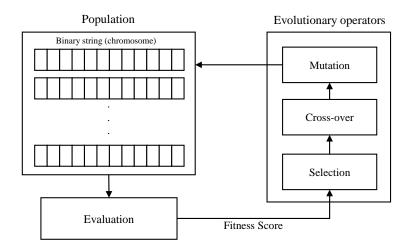


Figure 1: The evolutionary process and associated operators.

In canonical GA, a chromosome is represented by a binary string. Normally, modern GA implementations do not directly operate on binary values. Instead, bits are grouped into *n*-bit values creating a *codon*, each of which is used as a parameter in the optimisation problem. If the problem is made of multiple building blocks, codons related to each block are grouped together as a *gene* (Figure 2). This arrangement is a logical presentation of data and does not affect the low level representation of the chromosome.

The initial population is created from randomly generated chromosomes, each representing a

010100010110011100111001							Binary string
0101	0001	0110		0111	0011	1001	Codons (4-bit)
	5 1 6	5		7	3	9	Genes (3 codons per gene)

Figure 2: Chromosome representations in GA.

solution to the formalized problem. The chromosomes are then evaluated based on a given cost function, $\phi(\cdot)$. The objective is to minimise the cost function, or maximise the fitness of the chromosome. The better scoring chromosomes are deemed to be more desirable, and hence their data is retained. Conversely, the low scoring chromosomes are discarded from the population and replaced with new chromosomes to form a new generation. Elitism, favours the highest ranking chromosomes, and directly forwards them to the new generation's population. Others are created by recombination of selected chromosomes.

The *selection* operator is applied to select chromosomes with likelihood proportional to their fitness score. Different selection schemes exist, including roulette wheel selection and tournament selection. In roulette wheel selection, the probability of selecting the *i*th chromosome,

denoted with b_i , follows a Bernoulli distribution by $p = \phi(b_i) / \sum_{j=0}^n \phi(b_j)$.

The *crossover* operator is applied on two randomly selected chromosomes. In canonical GA, a single-point crossover is used, where a position in the binary string is chosen at random and the opposing string sections of the two parents are exchanged, creating two new offsprings.

The *mutation* operator randomly flips single bits on a specific chromosome with a predefined mutation probability. Mutation is necessary to maintain genetic diversity from one generation of a population to the next.

The evolutionary process is repeated until a given termination criterion is satisfied. This criterion may include reaching a predetermined number of generations, finding a chromosome with fitness better than a certain minimum, or lack of improvement in the population fitness despite evolution.

Since its introduction in 1975 (Holland 1975), other techniques and evolutionary algorithms have been proposed to extend canonical GA. For example, to facilitate complex data representation, GA is often implemented with integer or floating point codons and evolutionary operators are applied directly to the codons instead of the underlying bit string. This method also takes the advantage of the architecture of modern processors to speed-up computation. For a review of other GA techniques, readers are referred to a survey by Srinivas and Patnaik (1994).

2.2. Context-free grammar

A context-free grammar (CFG) is a mechanism to generate patterns and strings using hierarchically organized production rules (Sipser 1997). A CFG is described by the tuple $(\mathcal{T}, \mathcal{N}, \mathcal{R}, \mathcal{S})$ where \mathcal{T} is a set of terminal symbols, \mathcal{N} is a set of non-terminal symbols with $\mathcal{N} \cap \mathcal{T} = \emptyset$, and $\mathcal{S} \in \mathcal{N}$ is the *start* symbol. A non-terminal symbol is one that can be replaced by other non-terminal and/or terminal symbols, while terminal symbols are literals. \mathcal{N} and \mathcal{T} form the lexical elements used in \mathcal{R} , the production rules of a CFG. \mathcal{R} is defined as a set of relations (also referred to as production rules) in the form of $x \to \alpha$ with $x \in \mathcal{N}, \alpha \in (\mathcal{N} \cup \mathcal{T})^*$, where * is the Kleene star. If the grammar rules are defined as $\mathcal{R} = \{x \to xa, x \to ax\}, a$ is a terminal symbol since no rule exists to change it.

CFGs are commonly described using Backus-Naur form (BNF) (Knuth 1964). To differentiate between terminal and non-terminal symbols in the BNF, the non-terminal symbols are enclosed within angle brackets (i.e., '<' and '>'). Also in each production rule, possible replacement sequences are separated by a vertical bar (i.e., '|').

An example grammar in BNF notation is given in Table 1. In this grammar, the start symbol (S) is $\langle expr \rangle$. Each of the non-terminal symbols defined in \mathcal{N} , $\langle expr \rangle$, $\langle op \rangle$, $\langle coef \rangle$ and $\langle var \rangle$, can be replaced by an appropriate terminal as specified in \mathcal{R} . For example, $\langle expr \rangle$ can either expand to $\langle \langle expr \rangle \rangle \langle op \rangle \langle \langle expr \rangle \rangle$ or $\langle coef \rangle \times \langle var \rangle$, and $\langle op \rangle$ can be replaced by one of the +, -, \times , or \div operators.

$\mathcal{N} = \{expr, op, coef, var\} \\ \mathcal{T} = \{\div, \times, +, -, v_1, v_2, c_1, c_2, (,)\} \\ \mathcal{S} = \langle expr \rangle$					
$\mathcal{R} = \Pr{\mathcal{R}}$	oduction rules:				
$\langle expr \rangle$	$::= (\langle expr \rangle) \langle op \rangle (\langle expr \rangle) \\ \langle coef \rangle \times \langle var \rangle $	(1.a) (1.b)			
$\langle op \rangle$	$::= + - \times \div$	(2.a), (2.b), (2.c), (2.d)			
$\langle coef \rangle$	$::= c_1 \mid c_2$	(3.a), (3.b)			
$\langle var \rangle$	$::= v_1 \mid v_2$	(4.a), (4.b)			

Table 1: An example grammar in BNF notation. The three first lines define the non-terminal (\mathcal{N}) , terminal (\mathcal{T}) , and start (\mathcal{S}) symbol sets respectively. The rest of the lines define the production rules (\mathcal{R}) .

2.3. Genotype to phenotype mapping using grammar rules

In evolutionary biology, chromosome data is referred to as the *genotype*, while an organism's observable characteristics are called the *phenotype*. Biological organisms use complicated methods to *map* their genotype to phenotype. Advanced evolutionary algorithms, such as GE, use a similar notion to create complex objects from simple chromosome structures.

In GE, genotype to phenotype mapping is performed according to the production rules of a CFG selected using the chromosome's codon values. The usual mapping function used is the mod rule defined as: (codon integer value) mod (number of rules for the current non-terminal), where mod is the modulus operator. Mapping begins from the start symbol S, and continues by replacing each non-terminal element \mathcal{N} according to the production rule \mathcal{R} chosen by the mapping function. At each step, the resulting expression can contain terminal (i.e., \mathcal{T}) or non-terminal elements. The mapping continues until all non-terminal elements are replaced with terminals.

If the chromosome is too short, it may run out of codons with non-terminal elements still remaining. A common approach is to *wrap* the chromosome and continue the mapping process by reusing the codons from the beginning. However, in cyclic grammars, infinite recursion may occur. This is addressed by introducing a limit on the number of allowed chromosome wrappings and returning a poor fitness score if the limit is reached.

In this section, the grammar in Table 1 is used as an example of expression generation. Consider the chromosome with a 16-bit genotype, [2|1|0|0|3|3|3|1], where the integer numbers represent 2-bit codon values. There are two production rules to choose from for the start symbol $S = \langle expr \rangle$, (1.a) and (1.b). The mod operation on the current codon becomes 2 mod 2=0, hence rule (1.a) is chosen. The successive application of rules is demonstrated in Table 2, showing how an expression is generated by the example chromosome. The resulting phenotype, $(c_1 \times v_1) \div (c_2 \times v_2)$, can be later evaluated in different contexts as a numerical value.

Step	Codon	mod operator	Rule	Current element state
0			S	<expr></expr>
1	2	$2 \bmod 2$	0 (1.a)	(<expr>)<op>(<expr>)</expr></op></expr>
2	1	$1 \bmod 2$	1 (1.b)	$(\times)()$
3	0	$0 \bmod 2$	0 (3.a)	$(c_1 \times < var>) < op>(< expr>)$
4	0	$0 \bmod 2$	0 (4.a)	$(c_1 \times v_1)$ <op>(<expr>)</expr></op>
5	3	$3 \bmod 4$	3(2.d)	$(c_1 \times v_1) \div (\langle \texttt{expr} \rangle)$
6	3	$3 \bmod 2$	1 (1.b)	$(c_1 \times v_1) \div (\texttt{$
7	3	$3 \bmod 2$	1 (3.a)	$(c_1 \times v_1) \div (c_2 \times < var>)$
8	1	$1 \bmod 2$	1 (4.a)	$(c_1 \times v_1) \div (c_2 \times v_2)$

Table 2: Production of an expression using the grammar of Table 1. The process starts from the start symbol S, and continues by replacing the first symbol present in \mathcal{N} with another. This later symbol is selected from the production rules \mathcal{R} according to the value of the current codon. In 8 steps, all of non-terminal symbols are replaced and the string [2|1|0|0|3|3|3|1] is mapped to $(c_1 \times v_1) \div (c_2 \times v_2)$.

GE uses the standard evolutionary operators from canonical GAs to evolve the chromosomes and generate new programs. An in-depth explanation of GE can be found in the original GE paper by O'Neill and Ryan (2001).

2.4. Software implementations of GE

Several open source software implementations of GE are available for different programming languages. These include **GEVA** (O'Neill, Hemberg, Gilligan, Bartley, McDermott, and Brabazon 2008) in Java, **PonyGE** (Hemberg and McDermott 2012) and **PyNeurGen** (Smiley 2012) in Python, **GEM** (Hemberg 2011) for MATLAB, and **GERET** (Suchmann 2013) for Ruby. gramEvol is the first package for R.

The design goal of this package is to evolve programs natively in R. While it is possible to generate and call R code from other languages, a native implementation has the following advantages:

• R's expression objects are used to define a grammar, removing an error prone text-

based BNF interpretation or compilation step, allowing dynamic grammar manipulation and rapid prototyping.

- Expression are created directly in R as expression objects, which removes the overhead of calling R from an external program.
- Only R's base packages are used for evolutionary operations and grammar processing along with parsing and running generated programs. This eliminates the need for third-party libraries and external dependencies.

A disadvantage of **gramEvol** is its speed compared to compiled GE libraries, such as **libGE** (Nicolau 2006) or **AGE** (Nohejl 2011), which are written in C++. We assume that the computational overhead of processing the cost function is greater than the overhead of GE operators. Hence any major speed-up will be a result of moving the cost function computational bottleneck to C, C++ or Fortran. This is already a common practice in the design and implementation of R packages. Furthermore, packages such as **Rcpp** (Eddelbuettel and Francois 2011) are available to facilitate porting existing R code to C++.

3. Package gramEvol

The **gramEvol** package implements grammatical evolution (GE) for R. It offers facilities for defining, creating, evaluating, and evolving programs based on context-free grammars, which are introduced in this section.

3.1. Defining a grammar

In gramEvol, a grammar is defined by passing a list of productions rules to the function CreateGrammar. CreateGrammar automatically determines the terminal, non-terminal and start symbols based on the rules. gramEvol supports two type of rules: expression based rules defined using grule, and character string rules defined using gsrule.

For example, the following commands will construct the CFG of Table 1 using gsrule:

Using R's native expression objects require a change to the grammar, as expr op expr is not valid in R. Instead, a functional form of op(expr, expr) is used with grule:

The grammar properties are reported via the summary function:

```
R> summary(grammarDef)
```

```
Start Symbol:<expr>Is Recursive:TRUETree Depth:Limited to 4Maximum Rule Choices:4Maximum Sequence Length:18Maximum Sequence Variation:2 2 2 2 4 4 2 2 2 4 2 2 2 4 2 2 2No. of Unique Expressions:18500
```

This summary reports that:

- The non-terminal symbol of the first production rule (i.e., $\langle expr \rangle$) was selected as the start symbol S.
- The grammar is cyclic, i.e., the non-terminal symbol $\langle expr \rangle$ expands to more $\langle expr \rangle$ s. To avoid infinite recursion, the maximum recursion depth is limited to the number of production rules.
- The grammar tree depth is limited to four.
- Maximum choices in a production rule is four, given by $\langle op \rangle$.
- Maximum length of a chromosome, avoiding wrapping and limiting recursions, is 18.
- The maximum variation of each integer codon in the chromosome. This value depends on the location of the codons and the grammar, and helps reduce the search space of chromosomes.
- The grammar, with recursion limited to four, can create 18500 different expressions.

GrammarMap maps a sequence of integers (the genotype in evolutionary algorithms) to a symbolic expression (the phenotype). The example below converts the numeric genome in Table 2 to its analytical phenotype, using the verbose argument to show the steps of the mapping.

```
R> genome <- c(2, 1, 0, 0, 3, 3, 3, 1)
R> expr <- GrammarMap(genome, grammarDef, verbose=TRUE)</pre>
```

```
Step Codon Symbol Rule
                                         Result
                                         <expr>
 0
                   starting:
1
      2
            <expr> (<expr>)<op>(<expr>) (<expr>)<op>(<expr>)
 2
      1
            <expr> <coef>*<var>
                                         (<coef>*<var>)<op>(<expr>)
3
      0
            <coef> c1
                                         (c1*<var>)<op>(<expr>)
 4
      0
            <var> v1
                                         (c1*v1)<op>(<expr>)
 5
      3
                                         (c1*v1)/(<expr>)
            <op>
                   /
6
      3
            <expr> <coef>*<var>
                                         (c1*v1)/(<coef>*<var>)
 7
      3
            <coef> c2
                                         (c1*v1)/(c2*<var>)
                                         (c1*v1)/(c2*v2)
8
      1
            <var> v2
Valid Expression Found
```

R> expr

(c1 * v1)/(c2 * v2)

The returned object is of class GEPhenotype. It can be cast to a character string or an expression and subsequently evaluated using R's eval function:

```
R> as.character(expr)
[1] "(c1 * v1)/(c2 * v2)"
R> c1 <- 1
R> c2 <- 2
R> v1 <- 3
R> v2 <- 4
R> eval(as.expression(expr))
```

[1] 0.375

To inspect some random expressions of the grammar, GrammarRandomExpression can be used. For the purpose of reproducibility, the random generator seed value is first set to a fixed value:

```
R> set.seed(0)
R> GrammarRandomExpression(grammarDef, numExpr = 4)
[[1]]
expression((c2 * v2) + (c1 * v1))
[[2]]
expression((c1 * v1) - (c1 * v2))
[[3]]
expression(c1 * v1)
```

8

From the example, it can be seen that this grammar is capable of generating both simple and complex expressions.

3.2. Exhaustive and random search in grammar

Context-free grammars are a general way of describing program structures, not bound to evolutionary optimisation. As a result, **gramEvol** additionally supports exhaustive and random search.

The first step in any optimisation is defining a cost function. This function receives an expression generated using the grammar, and returns an appropriate score. For example, in order to find the numeric sequence that generates a certain expression, the following cost function returns the generalized Levenshtein distance of the current expression and the target:

```
R> evalFunc <- function(expr) {
+ adist(as.character(expr), "(c1 * v1) - (c2 * v2)")
+ }</pre>
```

The objective is to find a suitable chromosome, and therefore the expression, that minimises the cost function, i.e., the string distance. GrammaticalExhaustiveSearch performs an exhaustive search to find this expression:

R> GrammaticalExhaustiveSearch(grammarDef, evalFunc)

```
GE Search Results:
Expressions Tested: 18500
Best Chromosome: 0 1 0 0 1 1 1 1
Best Expression: (c1 * v1) - (c2 * v2)
Best Cost: 0
```

GrammaticalRandomSearch performs a similar albeit random search. The option terminationCost allows the algorithm to terminate if the required minimum cost is found. In our example, the optimal cost is zero:

```
R> GrammaticalRandomSearch(grammarDef, evalFunc, terminationCost = 0)
```

```
GE Search Results:
    Expressions Tested: 1000
    Best Chromosome: 0 1 2 0 2 3 1 1 0 3 1 1 0 0 1 1 1 2
    Best Expression: (c1 * v1) * (c2 * v2)
    Best Cost: 1
```

Both of these methods have their drawbacks: testing 18500 expressions requires extensive computation, and a random search is ineffective. In such cases, considering the non-smoothness and non-convexity of the search space, evolutionary algorithms are often an efficient choice.

3.3. Evolving a grammar

GrammaticalEvolution uses evolutionary optimisation to find the minima of evalFunc. Continuing the previous example, the best chromosome is determined by calling GrammaticalEvolution with the grammar and the cost function as parameters. Other details, such as size of the population and number of iterations are automatically chosen by an internal heuristic:

```
R> result <- GrammaticalEvolution(grammarDef, evalFunc, terminationCost = 0)
R> print(result, show.genome = TRUE)
```

Grammatical Evolution Search Results: No. Generations: 3 Best Genome: 2 1 0 0 1 1 1 1 0 3 3 1 2 1 2 0 2 1 Best Expression: (c1 * v1) - (c2 * v2) Best Cost: 0

It is evident that the evolutionary algorithm has quickly converged to the optimisation objective.

GrammaticalEvolution allows monitoring the status of each generation using a callback function. This function, if provided to parameter monitorFunc, receives an object similar to the return value of GrammaticalEvolution. For example, the following function prints the information about the current generation and the best chromosome in the current generation:

```
R> customMonitorFunc <- function(results){
+ print(results)
+ }
R> ge <- GrammaticalEvolution(grammarDef, evalFunc, terminationCost = 0,
+ monitorFunc = customMonitorFunc)</pre>
```

Internally, GrammaticalEvolution uses GeneticAlg.int, which is a GA implementation with integer codons partially based on genalg package by Willighagen (2014):

- Using the information obtained about the grammar (e.g., number of possibles expressions and maximum sequence length), GrammaticalEvolution applies a heuristic algorithm based on the work of Deb and Agrawal (1999) to automatically determine a suitable value for the popSize (i.e., the population size) and the iterations (i.e., the number of iterations) parameters.
- The ordinary cross-over operator is considered destructive when homologous production rules are not aligned, such as for cyclic grammars (O'Neill, Ryan, Keijzer, and Cattolico 2003). Consequently, GrammaticalEvolution automatically changes cross-over parameters depending on the grammar to improve optimisation results.

- Each integer chromosome is mapped using the grammar, and its fitness is assessed by calling evalFunc (i.e., the cost function).
- After reaching a termination criteria, e.g., the maximum number of iterations or the desired terminationCost, the algorithm stops and returns the best expression found so far.
- GrammaticalEvolution also supports multi-gene operations, generating more than one expression per chromosome using the numExpr parameter.

The following psuedocode summarises the optimisation algorithm in GrammaticalEvolution:

```
1: create initial genotypes
 2: determine crossover parameters based on grammarDef.
 3: If not given, determine the optimal popSize and iterations
 4: generation \leftarrow 1
 5: genotypes \leftarrow Add suggestions
 6: genotypes \leftarrow Add popSize - len(suggestions) random chromosomes of length seqLen×numExpr
 7: while generation < iterations do
       for all genes in each genotype do
 8:
 9:
           phenotypes \leftarrow GrammarMap (grammarDef, gene, wrappings)
       end for
10:
       fitnesses \leftarrow evalFunction(phenotypes) [using plapply]
11:
       if terminationCost is given and min(fitnesses) < terminationCost then
12:
           terminate
13.
14:
       end if
15:
       genotypes \leftarrow genotypes[sort by fitness]
       newGenotypes \leftarrow genotypes[1:elitism]
16:
       for i := (elitism+1):popSize do
17:
           parent1 \leftarrow Select using Roulette Wheel operator
18:
           parent2 \leftarrow Select using Roulette Wheel operator
19 \cdot
           newGenotypes[i] \leftarrow Crossover(parent1, parent2, crossover parameters)
20:
           if random number > mutationChance then
21 \cdot
22 \cdot
               Mutate newGenotypes[i]
           end if
23:
       end for
24:
       genotypes \leftarrow newGenotypes
25:
       generation \leftarrow generation + 1
26:
27: end while
28: bestExpression = EvalExpression(grammarDef, phenotype with best fitness)
```

3.4. Parallel processing option

Processing expressions and computing their fitness is often computationally expensive. The **gramEvol** package can utilise parallel processing facilities in R to improve its performance. This is done through the **plapply** argument of **GrammaticalEvolution** function. By default, **lapply** function is used to evaluate all chromosomes in the population.

Multi-core systems simply benefit from using mclapply from package parallel (R Core Team

2014), which is a drop-in replacement for lapply on POSIX compatible systems. The following code optimises evalFunc on 4 cores:

To run **gramEvol** on a cluster, **clusterapply** functions can be used instead. The **gramEvol** package must be first installed on all machines and the evaluation function and its data dependencies exported to all cluster nodes before GE is called. The following example demonstrates a four-process cluster running on the local machine:

3.5. Non-terminal expressions

As demonstrated in Section 3.1, a cyclic grammar allows complex expressions to be derived from a compact description. However, if the chromosome is too short, the expression may still contain non-terminal symbols even after wrapping multiple times. For example:

```
R> chromosome <- c(0)
R> expr <- GrammarMap(chromosome, grammarDef)
R> expr
```

```
Non-Terminal Sequence:
 (((<expr>)<op>(<expr>))<op>(<expr>))<op>(<expr>))
```

Non-terminal expressions are identified using GrammarIsTerminal function:

```
R> GrammarIsTerminal(expr)
```

[1] FALSE

GrammaticalEvolution and other search functions automatically filter non-terminal expressions, and the user does not need to worry about them in practice.

4. Grammatical evolution for machine learning

In this section, three applications of grammatical evolution in statistics and machine learning are explored. Other applications, such as symbolic regression and regular expression discovery using package **rex** (Ushey and Hester 2014) are explained in the package's vignette.

4.1. Model selection and hyper-parameter optimisation

Selecting the best learning model in a machine learning task is often performed in three steps:

- Feature selection, where different features are selected as inputs to for a learning model.
- Model selection, where candidate learning models are compared and one of them is selected.
- Hyper-parameter optimisation, where hyper-parameters of the model are optimised for the current objective, (e.g., the kernel type and parameters for kernel methods).

Due to their importance, dedicated packages such as **caret** (Kuhn 2014) support feature selection and hyper-parameter optimisation for many machine learning techniques. Extending these packages to support new algorithms or combining additional steps into their operation, however, require structural changes to the package's code. In this section, we show how CFGs can offer an easily extensible framework for a simultaneous feature selection, model selection and hyper-parameter optimisation.

Here, the ChickWeight dataset (R Core Team 2014) is used to demonstrate these steps. The objective is to learn the weight of a chicken based on the Time passed since its birth and its Diet. The Chick identifier is also included.

We choose a linear model, an artificial neural network (ANN) from **nnet** (Venables and Ripley 2002) and support vector regression (SVR) from **e1071** (Meyer, Dimitriadou, Hornik, Weingessel, and Leisch 2014) as the possible learning algorithms.

```
R> data("ChickWeight")
R> library("e1071")
R> library("nnet")
R> grammarDef <- CreateGrammar(list(
    learner = grule(function(train.data) {
+
                  result <- NULL
+
                  features <- weight ~ F1 + F2 + F3
+
                  if (length(attr(terms(features), "variables")) > 2) {
                    capture.output({
                       result <- model
+
+
                    })
                  7
+
                  return(result)
+
+
                }),
            = grule(lm(features, train.data),
+
    model
                     nnet(features, train.data, size = nn.size),
+
                     svm(features, train.data, cost = svm.c, svm.hyperparam)),
+
```

```
+
   F1
            = grule(Time, 0),
+
   F2
            = grule(Chick, 0),
            = grule(Diet, 0),
+
   FЗ
+
   nn.size = grule(4, 8, 16),
   svm.hyperparam = grule(.(kernel = "linear"),
                            .(kernel = "polynomial", degree = svm.degree),
                            .(kernel = "radial", gamma = svm.gamma)),
+
               = grule(0.1, 1, 10, 100, 1000),
+
   svm.c
+
   svm.degree = grule(1, 2, 3, 4, 5),
    svm.gamma = grule(0.1, 0.2, 0.5, 1.0)))
+
```

The start symbol, the *<learner>*, has only one production rule, which creates a function that receives the training data and returns the trained model:

- It first selects the appropriate formula of features, and if there is at least one regressor variable, it returns a < model >. The features formula is built by either selecting a variable (i.e., Time, Chick, and Diet), or 0 using <F1>, <F2>, and <F3> rules.
- The *<model>* can be either a lm, an svm or a nnet and is wrapped in capture.output to suppress the diagnostic but useless messages by nnet.
- Each learning algorithm has its own set of hyper-parameters: **nnet**'s hidden layer **size** is determined using *<nn.size>*, and **svm** uses *<sym.hyperparamm>* to select its kernel and its associated parameter in one-step. Here, . () is used to avoid premature interpretation of assignment operator and comma (i.e., = and ,) by R.

The remaining rules, assign certain ranges of values to different hyper-parameters, similar to an ordinary *grid search*.

An example of an expression generated by this grammar is:

```
R> GrammarRandomExpression(grammarDef)
```

```
expression(function(train.data) {
    result <- NULL
    features <- weight ~ 0 + 0 + Diet
    if (length(attr(terms(features), "variables")) > 2) {
        capture.output({
            result <- nnet(features, train.data, size = 4)
            })
        }
        return(result)
})</pre>
```

This uses Diet as a feature, and an ANN with four neurons in its hidden layer as its model. The grammar can generate 432 unique models:

```
R> summary(grammarDef)
```

```
Start Symbol:<learner>Is Recursive:FALSETree Depth:4Maximum Rule Choices:5Maximum Sequence Length:8Maximum Sequence Variation:1 2 2 2 3 5 3 5No. of Unique Expressions:432
```

To assess each model, a cost function is required. In this example, we define a simple cross-validation test, returning the out-of-sample mean square error (MSE):

```
R> set.seed(0)
R> data("ChickWeight")
R> total.samples <- nrow(ChickWeight)
R> train.ind <- sample(total.samples, trunc(total.samples * .8))
R> train.data <- ChickWeight[train.ind,]</pre>
R> test.data <- ChickWeight[-train.ind,]</pre>
R> eval.chicken <- function(expr) {</pre>
+
    trainer <- eval(expr)</pre>
   model <- trainer(train.data)</pre>
+
    if (is.null(model)) {
+
      return (Inf)
+
    7
+
  test.results <- predict(model, test.data)</pre>
+
    cost <- mean((test.results - test.data$weight)^2)</pre>
+
    return (cost)
+
+ }
```

The eval.chicken function, first evaluates the expression to get its underlying function. This function is then applied to the training data to obtain a model. If the model is NULL, i.e., some error has occurred during the training, it returns a very high cost. Otherwise, the model is used on the testing data, and the MSE of the results is returned.

To find the best combination of features, model and hyper-parameters, GrammaticalEvolution is run with the appropriate grammar and cost function:

```
R> result <- GrammaticalEvolution(grammarDef, eval.chicken)
R> result
Grammatical Evolution Search Results:
   No. Generations: 108
   Best Expression: function(train.data) {
     result <- NULL
     features <- weight ~ Time + Chick + 0
     if (length(attr(terms(features), "variables")) > 2) {
        capture.output({
```

```
result <- svm(features, train.data, cost = 100, kernel = "radial", gamma = 0.1
})
return(result)
Best Cost: 68.3212558249473</pre>
```

The optimal model uses only two of the available features with a radial kernel SVR, and is identical to the result of an exhaustive search:

```
R> GrammaticalExhaustiveSearch(grammarDef, eval.chicken)
```

```
GE Search Results:
  Expressions Tested: 432
  Best Chromosome:
                      0 0 0 1 2 3 2 0
  Best Expression:
                      function(train.data) {
    result <- NULL
    features <- weight ~ Time + Chick + 0
    if (length(attr(terms(features), "variables")) > 2) {
        capture.output({
            result <- svm(features, train.data, cost = 100, kernel = "radial", gamma = 0.1
        })
    }
    return(result)
}
  Best Cost:
                      68.32126
```

To compare the performance of GE and exhaustive search, the GE was run 100 times, with termination condition set to reaching the global optima obtained by the exhaustive search. The error, number of generations and the duration of execution was measured. The tests were performed on a single thread on a 3.40 GHz Intel Core i7-2600 CPU. To ensure reproducibility, set.seed(0) was executed before running the code. The results are presented in Table 3. Overall, the GE's average execution time is better than that of the exhaustive search. It must be noted that however, as the GE is an *stochastic* optimisation, on some occasions it was unable to find the global minima before reaching the maximum number of allowed iterations. In this example this was limited to 108 generations, set automatically by GrammaticalEvolution. As a result, the optimisation terminated prior to reaching the global optima.

	Exhaustive search	GE minimum	GE median	GE maximum
Error	68.32	68.32	68.32	988.45
No. of generations	-	1	39.50	108
Time (s)	71.72	0.61	19.60	149.57

Table 3: Summary of GE's performance for 100 runs of model selection example.

The final model can be constructed from the results of GE optimisation:

```
R> train.func <- eval(result$best$expression)
R> final.model <- train.func(ChickWeight)</pre>
```

The machine learning approach used in this section was intentionally kept simple. Other learning algorithms can be added as additional rules, each with their own hyper-parameters. Different options, such as scaling or dimension reduction techniques can also be added to the *<learner>* function, each described using separate rules.

4.2. Classification

In the second example, we use GE for classification. There are many ways that GE can be adopted for classification, e.g., a model selection on classifiers similar to Section 4.1. Here, we directly define a grammar which takes input variables and returns the classification result, with a structure similar to a decision tree.

In this example, the objective is defined as separating *Iris versicolor* from other species in the Iris flower dataset. Here the data is evaluated from a data-frame instead of the program's environment.

```
R> data("iris")
R> iris$Species <- ifelse(iris$Species == 'versicolor', 'versicolor', 'other')
R> ClassifyFitFunc <- function(expr) {
+ sum(EvalExpressions(expr, envir = iris) != iris$Species)
+ }</pre>
```

The grammar is defined using the following code:

```
R> ruleDef <- list(
                = grule(ifelse(expr, 'versicolor', 'other')),
+
    result
                = grule((expr) & (sub.expr),
+
    expr
                        (expr) | (sub.expr),
+
                        sub.expr),
+
                = grule(comparison(var, func.var)),
+
    sub.expr
    comparison = grule(`>`, `<`, `==`, `>=`, `<=`),</pre>
+
                = grule(num, var, func(var)),
+
    func.var
    func
                = grule(mean, max, min, sd),
+
                = grule(Sepal.Length, Sepal.Width, Petal.Length, Petal.Width),
+
    var
                = grule(1, 1.5, 2, 2.5, 3, 4, 5))
    nıım
R> grammarDef <- CreateGrammar(ruleDef)</pre>
```

In this grammar, the start symbol, < result >, receives a TRUE/FALSE and returns either 'versicolor' or 'other'. The TRUE/FALSE value is generated by recursively applying boolean operators to < sub.expr >s. In turn, each < sub.expr > is created by a < comparison > of a < var > in Iris features and another value created using < func.var >.

A few examples of the grammar generated expression, formatted through the pretty.print function, are as follows:

```
R> pretty.print <- function(expr) cat(gsub("|", "|\n\t",
+ gsub("&", "&\n\t", as.character(expr), fixed = TRUE), fixed = TRUE),
```

Value	Minimum	Median	Maximum
Error	4	8	22
No. of generations	1000	1000	1000
Time (s)	12.56	12.87	13.24

Table 4: Summary of GE's performance for 100 runs of classification example.

```
+
    "\n")
R> pretty.print(GrammarRandomExpression(grammarDef))
ifelse(((Petal.Width > Petal.Length) &
         (Sepal.Length >= sd(Petal.Length))) &
         (Petal.Length == 5), "versicolor", "other")
R> pretty.print(GrammarRandomExpression(grammarDef))
ifelse((Sepal.Width == min(Petal.Length)) |
         (Sepal.Length <= sd(Sepal.Length)), "versicolor", "other")</pre>
The GE optimisation is performed by:
R> set.seed(10)
R> ge <- GrammaticalEvolution(grammarDef, ClassifyFitFunc)
R> expr <- ge$best$expression
R> pretty.print(expr)
ifelse(((Sepal.Width >= max(Sepal.Length)) |
         (Petal.Width <= sd(Petal.Length))) &</pre>
         (Petal.Length >= Sepal.Width), "versicolor", "other")
R> err <- sum(eval(expr, envir=iris) != iris$Species)</pre>
R> err
```

[1] 6

The classification results are visualized in Figure 3.

Table 4 summarises the performance of GE classifier for 100 executions. As no termination condition was given, all of the runs terminated only after reaching the maximum allowed number of generations. It is evident that on average, GE is able to find an acceptable expression with in this limit.

4.3. Symbolic regression and feature generation

Symbolic regression is the process of discovering a function, in analytical form, which fits a given set of data. Commonly, evolutionary algorithms such as GP and GE are used for this

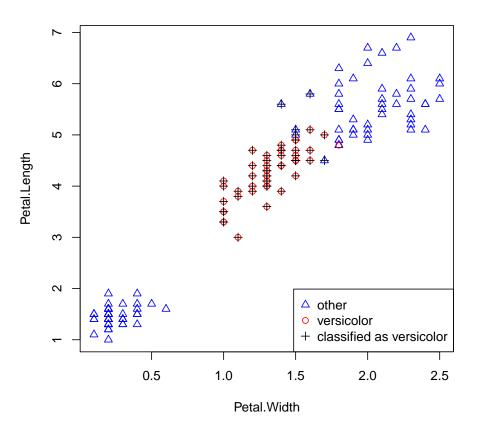


Figure 3: Classification of Iris versicolor using GE

task. Symbolic regression suffers from a possibly infinite, non-smooth and non-convex search space, and therefore is not widely used in machine learning.

Feature generation is the process of deriving new features from existing features (Guo, Jack, and Nandi 2005). In this technique, an evolutionary algorithm is used to generate and combine results of multiple independently discovered expression, e.g., by using a linear combination of GP results (Keijzer 2004; Costelloe and Ryan 2009), or by using non-linear function estimators applied to GE (de Silva, Noorian, Davis, and Leong 2013). This can be considered a type of machine learning and symbolic regression hybrid, as the final learning model is constructed from combination of simpler *features* created through a process similar to symbolic regression. For example, consider learning of the following sextic polynomial from numeric data:

 $f(X) = X^{6} + X^{5} + X^{4} + X^{3} + X^{2} + X + 1$

Evolving an expression that matches the observed data to this polynomial would either require a very well crafted grammar, or a successful search over a huge space, both of which are extremely computationally expensive. However, linear dependencies exist between components of this function. By designing a *multi-gene* chromosome, we can generate individual expressions independently and then combine them through a linear regression model to create the final expression. This effectively breaks the search space to several smaller ones, enabling a faster search over the whole space. Figure 4 illustrates the difference between these two approaches.

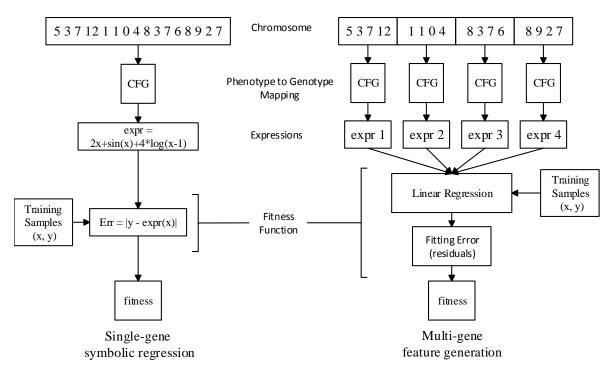


Figure 4: Symbolic regression (using a single-gene) vs feature generation (using multiple genes).

To compare the symbolic regression and the feature generation with ordinary GE, two approaches are benchmarked using the same grammar:

R> ruleDef <- list(expr = grule(op(expr, expr), func(expr), var), + func = grule(sin, cos, log, sqrt), + op = grule(`+`, `-`, `*`), + var = grule(X, X^n, n), + n = grule(1, 2, 3, 4)) R> grammarDef <- CreateGrammar(ruleDef)</pre>

The grammar can be used to generate many different types of expressions:

```
R> set.seed(0)
R> GrammarRandomExpression(grammarDef, numExpr = 3)
```

[[1]]
expression(log(2))

```
[[2]]
expression(sqrt(X * X) + cos(sqrt(cos(X<sup>3</sup>))) - sqrt(log(sin(X))))
```

```
[[3]]
expression(X^3)
```

Obviously, this grammar is not tuned for the purpose of fitting high-degree polynomials.

Symbolic regression

Firstly, symbolic regression is tested:

The cost function handles invalid values (e.g., $\log(-1)$) by assigning a high cost to any expression with an invalid value. However, R may show warnings about NaNs being produced. To suppress these warnings, one can wrap the eval in the cost function inside suppressWarnings. To allow the GE to have enough room for search, the length of the chromosome is set to 60:

```
R> set.seed(0)
R> ge.single <- GrammaticalEvolution(grammarDef, symRegCostFunc,
+ seqLen = 60,
+ terminationCost = 1e-4)</pre>
```

This test is prone to getting stuck in a local minima and multiple restarts may be required to find the solution. Results often lack or include additional terms not in the target, e.g.,

R> ge.single

```
Grammatical Evolution Search Results:
No. Generations: 1000
Best Expression: (X<sup>2</sup> + X<sup>3</sup>) * X<sup>3</sup>
Best Cost: 21085073.8
```

The resulting expression can be simplified to $X^6 + X^5$, and therefore has a high error.

Feature generation

The second approach uses GrammaticalEvolution's numExpr option to generate multiple expressions. Here, numExpr = 5 is set, and for a fair comparison, the length allocated to each sequence seqLen is also reduced from 60 to 12. GrammaticalEvolution will still use a chromosome with length of 60, but this is divided into 5 parts (i.e., the genes), each of which are used individually to generate up to five valid expressions. A simple linear model is then applied to fit these expressions to data and the fitting residuals are reported as error.

For evaluating multiple expression, the function EvalExpressions offers a simpler interface compared to eval:

```
R> X <- 1:10
R> Y <- target.func(X)</pre>
R> fitLinearModel <- function(expr.list) {</pre>
    vals <- EvalExpressions(expr.list)</pre>
+
+
    if (any(is.nan(unlist(vals))) | any(is.infinite(unlist(vals))))
+
+
      return(NULL)
+
   mdl <- lm(Y ~ ., cbind(as.data.frame(vals), Y=Y))</pre>
+
+
+
    return (mdl)
+ }
R> fitnessFunction <- function(expr.list) {</pre>
    mdl <- fitLinearModel(expr.list)</pre>
+
+
+
    if (class(mdl) != "lm")
      return (Inf)
+
+
   return(mean(residuals(mdl)^2))
+
+ }
```

The fitnessFunction uses fitLinearModel to create a linear model of generated expressions to data. The model is then fit to the data, and the MSE of residuals are returned as its cost. All other GE parameters (i.e., population size, mutation chance, termination condition, etc.) are kept the same:

```
R> set.seed(10)
R> ge.multi <- GrammaticalEvolution(grammarDef, fitnessFunction,
+ seqLen = 12, numExpr = 5,
+ terminationCost = 1e-4)</pre>
```

This approach is clearly better at finding a close approximation to the target:

```
R> ge.multi
```

```
Grammatical Evolution Search Results:
No. Generations: 12
```

22

```
Best Expressions: X + X<sup>3</sup> * X * ((X + 2) * 1)
                   : X^4 * X^2
                    : X^4
                    : X^2
                    : X^3
  Best Cost:
                      6.20330039637389e-23
R> expr <- ge.multi$best$expression
R> mdl <- fitLinearModel(expr)</pre>
R> mdl
Call:
lm(formula = Y ~ ., data = cbind(as.data.frame(vals), Y = Y))
Coefficients:
(Intercept)
                                   expr2
                    expr1
          1
                         1
                                       1
      expr3
                    expr4
                                   expr5
         -1
                         1
                                       1
R > X < - seq(1, 10, length.out = 40)
R> pred <- predict(mdl, newdata = EvalExpressions(expr))</pre>
R> err <- mean((target.func(X) - pred)^2)</pre>
R> err
```

```
[1] 4.64618e-21
```

In the results above, all the elements of the sextic equation are found within five expressions. Three of them $(X^2, X^3, X^4 \text{ and } X^6)$ are found separately, and the other expression, $X + X^3 * X * ((X + 2) * 1)$, contains the linear combination $X + 2X^4 + X^5$. As X^4 is already present separately, the linear regression can extract and combine all elements with the correct y-intercept. Consequently, the regression model $\hat{f}(X)$ perfectly matches the original model:

$$\hat{f}(X) = 1 + (X + X^3 \times X \times (X + 2)) + X^4 \times X^2 - X^4 + X^2 + X^3$$

= 1 + X + X² + X³ + X⁴ + X⁵ + X⁶ (1)

Comparison

To test the stochastic performance of GE with a single and multiple genes, each method was run 100 times and their error from the target equation was noted. The results are presented in Table 5. The results show major improvements in error, from an average 9.12×10^{10} for symbolic regression to a worst cast of 1.48 for the feature generation approach. In comparison, the average time required to process both approaches was almost equal.

	Syı	mbolic regres	sion	Feat	ure genera	ation
Value	Minimum	Median	Maximum	Minimum	Median	Maximum
Error	2.14×10^6	9.12×10^9	6.15×10^{10}	0.00	0.00	1.48
No. of generations	1000	1000	1000	5	25.5	200
Time (s)	23.24	24.73	25.17	6.59	30.65	309.93

Table 5: Performance comparison of symbolic regression and feature generation using GE for 100 runs.

5. Conclusion

Context-free grammars provide a concise and versatile mechanism for expressing families of programs. Combined with evolutionary optimisation, grammatical evolution creates a powerful framework that allows integration of domain specific knowledge, defined using a grammar, into real-world applications.

The **gramEvol** package allows creation of native R programs using GE. After specifying a grammar and evaluation function, users can employ GE techniques with little additional code. Parallel execution is also supported via parallel computing functions within R.

One disadvantage of GE lies in its stochastic nature, as it does not guarantee the convergence to the global optima. The **gramEvol** package includes an exhaustive search option which can ensure an optimal solution at the expense of computation time.

Acknowledgements

This research was supported under Australian Research Council's Linkage Projects funding scheme (project number LP110200413) and Westpac Banking Corporation. We also thank Michael Frechtling, Duncan Moss, the associate editor and the anonymous reviewers for their valuable comments and ideas.

References

- Costelloe D, Ryan C (2009). "On Improving Generalisation in Genetic Programming." In Genetic Programming, volume 5481 of Lecture Notes in Computer Science, pp. 61–72. Springer-Verlag Berlin Heidelberg.
- de Silva AM, Noorian F, Davis RIA, Leong PHW (2013). "A Hybrid Feature Selection and Generation Algorithm for Electricity Load Prediction using Grammatical Evolution." In IEEE 12th International Conference on Machine Learning and Applications ICMLA 2013, special session on Machine Learning in Energy Applications, pp. 211–217.
- Deb K, Agrawal S (1999). "Understanding Interactions among Genetic Algorithm Parameters." Foundations of Genetic Algorithms, pp. 265–286.
- Eddelbuettel D, Francois R (2011). "Rcpp: Seamless R and C++ Integration." Journal of Statistical Software, 40(8), 1–18.

- Guo H, Jack LB, Nandi AK (2005). "Feature Generation using Genetic Programming with Application to Fault Classification." Systems, Man, and Cybernetics, Part B: Cybernetics, IEEE Transactions on, 35(1), 89–99.
- Hemberg E (2011). Grammatical Evolution in MATLAB (GEM). Version 0.2, URL http: //ncra.ucd.ie/GEM/.
- Hemberg E, McDermott J (2012). **PonyGE**: A Pony-sized Implementation of Grammatical Evolution in Python. Version 0.1.5, URL http://ncra.ucd.ie/Site/GEVA.html.
- Holland JH (1975). Adaptation in Natural and Artificial Systems: An Introductory Analysis With Applications to Biology, Control, and Artificial Intelligence. The University of Michigan Press, Ann Arbor.
- Holland JH (1992). Adaptation in Natural and Artificial Systems. MIT Press, Cambridge, MA, USA.
- Keijzer M (2004). "Scaled Symbolic Regression." Genetic Programming and Evolvable Machines, 5(3), 259–269.
- Knuth DE (1964). "Backus Normal Form vs. Backus Naur Form." Communications of the ACM, 7(12), 735–736.
- Koza JR (1992). Genetic Programming: On the Programming of Computers by Means of Natural Selection, volume 1. MIT press.
- Kuhn M (2014). caret: Classification and Regression Training. With Contributions from Jed Wing and Steve Weston and Andre Williams and Chris Keefer and Allan Engelhardt and Tony Cooper and Zachary Mayer and the R Core Team – R package version 6.0-35, URL http://CRAN.R-project.org/package=caret.
- McKay RI, Hoai NX, Whigham PA, Shan Y, O'Neill M (2010). "Grammar-based Genetic Programming: A Survey." *Genetic Programming and Evolvable Machines*, **11**, 365–396.
- Meyer D, Dimitriadou E, Hornik K, Weingessel A, Leisch F (2014). *e1071:* Misc Functions of the Department of Statistics (e1071), TU Wien. R package version 1.6-4, URL http://CRAN.R-project.org/package=e1071.
- Mitchell M (1996). An Introduction to Genetic Algorithms. MIT Press, Cambridge, MA, USA. ISBN 9780585030944.
- Nicolau M (2006). *libGE C++ Library*. Stable Release 0.26, URL http://bds.ul.ie/ libGE/.
- Nohejl A (2011). *AGE:* Algorithms for Grammar-based Evolution. Version 1.1.1, URL http://nohejl.name/age/.
- O'Neill M, Hemberg E, Gilligan C, Bartley E, McDermott J, Brabazon A (2008). "GEVA: Grammatical Evolution in Java." ACM SIGEVOlution, 3(2), 17-22. URL http://ncra. ucd.ie/Site/GEVA.html.
- O'Neill M, Ryan C (2001). "Grammatical Evolution." IEEE Transactions on Evolutionary Computation, 5(4), 349–358.

- O'Neill M, Ryan C, Keijzer M, Cattolico M (2003). "Crossover in Grammatical Evolution." Genetic Programming and Evolvable Machines, 4(1), 67–93.
- R Core Team (2014). R: A Language and Environment for Statistical Computing. R Foundation for Statistical Computing, Vienna, Austria. URL http://www.R-project.org/.
- Sipser M (1997). "Context-free Grammars." In Introduction to the Theory of Computation, chapter 2, pp. 91–122. PWS Publishing Company.
- Smiley D (2012). PyNeurGen: Python Neural Genetic Algorithm Hybrids. Release 0.3, URL http://pyneurgen.sourceforge.net/.
- Srinivas M, Patnaik LM (1994). "Genetic Algorithms: A Survey." Computer, 27(6), 17–26.
- Suchmann P (2013). Grammatical Evolution Ruby Exploratory Toolkit (GERET). URL http://geret.org/.
- Ushey K, Hester J (2014). *rex:* Friendly Regular Expressions. R package version 0.2.0.99, URL https://github.com/kevinushey/rex.
- Venables WN, Ripley BD (2002). Modern Applied Statistics with S. Fourth edition. Springer-Verlag, New York. ISBN 0-387-95457-0, URL http://www.stats.ox.ac.uk/pub/MASS4.
- Willighagen E (2014). *genalg: R* Based Genetic Algorithm. R package version 0.1.1.1, URL http://CRAN.R-project.org/package=genalg.

Affiliation:

Farzad Noorian Computer Engineering Lab School of Electrical and Information Engineering The University of Sydney NSW, 2006, Austria E-mail: farzad.noorian@sydney.edu.au URL: http://www.ee.usyd.edu.au/cel/farzad

Anthony M. de Silva E-mail: anthonymihirana.desilva@sydney.edu.au URL: http://www.ee.usyd.edu.au/cel/mihirana.desilva

Philip H.W. Leong E-mail: philip.leong@sydney.edu.au URL: http://www.ee.usyd.edu.au/people/philip.leong/index.html

Journal of Statistical Software	http://www.jstatsoft.org/
published by the American Statistical Association	http://www.amstat.org/
Volume VV, Issue II	Submitted: yyyy-mm-dd
MMMMMM YYYY	Accepted: yyyy-mm-dd